Govt. J.M.C. Mahila Maghavidyalaya, Mandla, Madhya Pradesh







AISHE Code: C-33429

National Assessment and Accreditation Council- Cycle: III

Stakeholders' Feedback Analysis Reports

2020-2021

Index		
Sr. No.	Title of the Document	Page No.
1	Students' Feedback Analysis Reports_2020- 2021	1-6
2	Parents' Feedback Analysis Reports_2020-2021	7-11
3	Teachers' Feedback Analysis Reports_2020- 2021	12-17
4	Alumni's Feedback Analysis Reports_2020- 2021	18-22
5	Employers' Feedback Analysis Reports_2020- 2021	23-27

Govt. Jagan Brincipal houdhay Govt. Jagannath Munnalal Choudhary Mahila Mahavidyalaya, Mandla, M.P.



Office-Principal Govt. J.M.C. Mahila Mahavidyalaya, Mandla, Madhya Pradesh



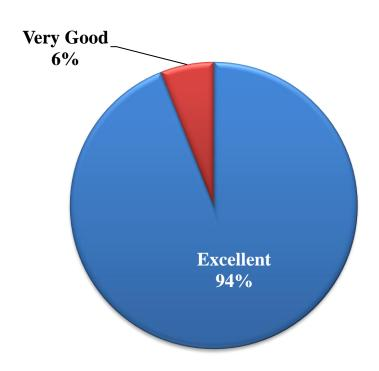
Students' Satisfaction Survey Report 2020-2021

Q1: The way in which teachers teach in the classroom: Options:

Chuons.

- a. Excellent
- b. Very Good
- c. Good
- d. Average
- e. Below Average

Response: 94% students chose the first option as 'Excellent' and 6% students chose the second option as 'Very Good'.



Q2: Are the extra-curricular activities organised in the college along with teaching-learning process?

Options:

a. Yes

b. No

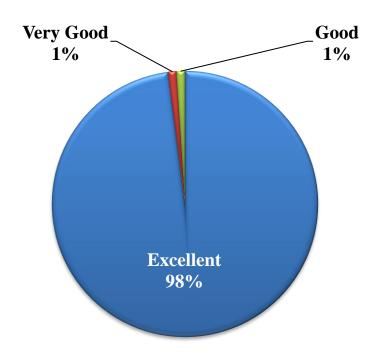
Response: 100% students chose the first option as 'Yes'.



Q3: How do you rate the procedures and policies of your college? Options:

- a. Excellent
- b. Very Good
- c. Good
- d. Average
- e. Below Average

Response: 98% students chose the first option as 'Excellent' 1% students chose the second option as 'Very Good' and 1% students chose the third option as 'Good'.



Q4: How do you rate the behaviour of office staff of your college? Options:

- a. Excellent
- b. Very Good
- c. Good
- d. Average
- e. Below Average

Response: 97% students chose the first option as 'Excellent' and 3% students chose the second option as 'Very Good'.



Q5: Is reading room available in your college? Options:

- a. Yes
- b. No

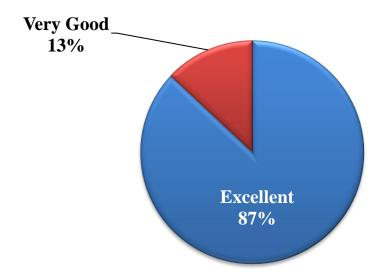
Response: 100% students chose the first option as 'Yes'.



Q6: How do you rate the behaviour of the teachers with the students? Options:

- a. Excellent
- b. Very Good
- c. Good
- d. Average
- e. Below Average

Response: 96% students chose the first option as 'Excellent' and 4% students chose the second option as 'Very Good'.



Q7: Are the sports activities organised in the college? Options:

- a. Yes
- b. No

Response: 100% students chose the first option as 'Yes'.



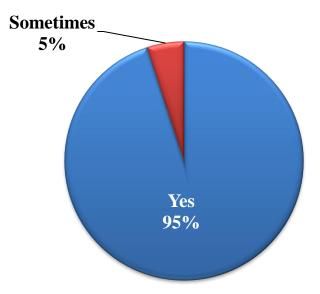
Q8: Are the grievances of the students redressed within the time limit? Options:

a. Yes

b. Sometimes

c. No

Response: 95% students chose the first option as 'Yes' and 5% students chose the second option as 'Sometimes'.

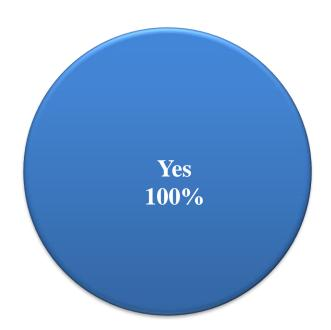


Q9: Is fresh potable water available in your college? Options:

a. Yes

b. No

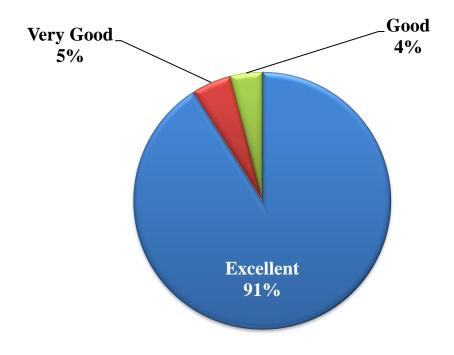
Response: 100% students chose the first option as 'Yes'.



Q10: How do you rate the overall facilities provided by the institution? Options:

- a. Excellent
- b. Very Good
- c. Good
- d. Average
- e. Below Average

Response: 91% students chose the first option as 'Excellent', 5% students chose the second option as 'Very Good' and 4% students chose the third option as 'Good'.



Coordinator IQAC

Govt. Jagann **Principal** Choudhay

Matrilla Mahavidyalaya Mandla (M.P.)

Govt. J.M.C. Mahila Mahavidyalaya,

Mandla, M.P.



Parent's Feedback Report 2020-2021

Q1: Level to which you are satisfied with the facilities provided in the institution? Options:

- a. Excellent
- b. Very Good
- c. Good
- d. Average
- e. Poor

Response: 88% parents chose the option (b) which was 'Very Good' and 12% parents chose the option (c) which was 'Good'.

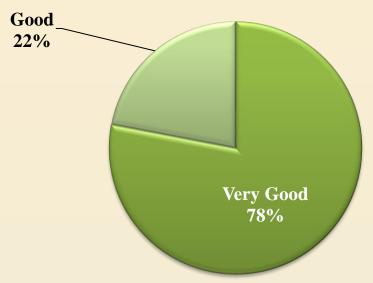


Q2: Academic progress of your child:

Options:

- a. Excellent
- b. Very Good
- c. Good
- d. Average
- e. Poor

Response: 78% parents chose the option (b) which was 'Very Good' and 22% parents chose the option (c) which was 'Good'.



Q3: Do you communicate with your child about their study and attendance in the college? Options:

- a. Yes
- b. No

Response: 100% parents chose the first option as 'Yes'.



Q4: Are you satisfied with the academic facilities and behavior of the teachers of the college? Options:

a. Yes

b. No

Response: 98% parents chose the first option as 'Yes' and 2% parents chose the second option as 'No'.



Q5: Has your child participated in the Extension/Outreached activities of the institution? Options:

a. Yes

b. No

Response: 100% parents chose the first option as 'Yes'.

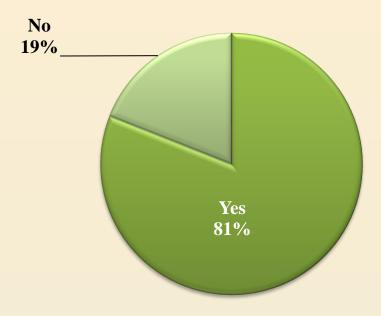


Q6: Is your child satisfied with Sports/Cultural/Literary activities of the college? Options:

a. Yes

b. No

Response: 81% parents chose the first option as 'Yes' and 19% parents chose the second option as 'No'.

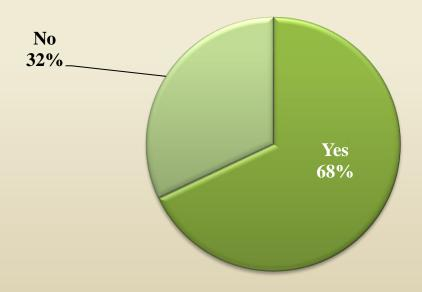


Q7: Are you satisfied with the facilities provided by the college library? Options:

a. Yes

h No

Response: 68% parents chose the first option as 'Yes' and 32% parents chose the second option as 'No'.



Q8: Do you want infrastructural development of the institution? Options:

a. Yes

b. No

Response: 100% parents chose the first option as 'Yes'.



Q9: Have you ever been present in the Teacher-Parents Meet in the college? Options:

a. Yes

b. No

Response: 94% parents chose the first option as 'Yes' and 6% parents chose the second option as 'No'.



Coordinator IQAC

Govt. Jagan Primei padl Choudhary
Mahila Mahavidyalaya, Mandla (M.P.)
Govt. J.M.C. Mahila Mahavidyalaya,

Mandla, M.P.

Govt. J.M.C. Mahila Mahavidyalaya Mandla, M.P.



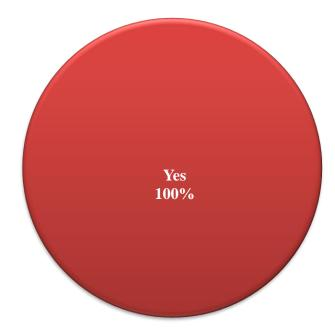


REPORT ON TEACHER'S FEEDBACK SURVEY

2020-2021

- 1. Are you satisfied with the college management?
 - a. Yes
 - b. No

Response: 100% teachers chose the option (a) which was 'Yes'.



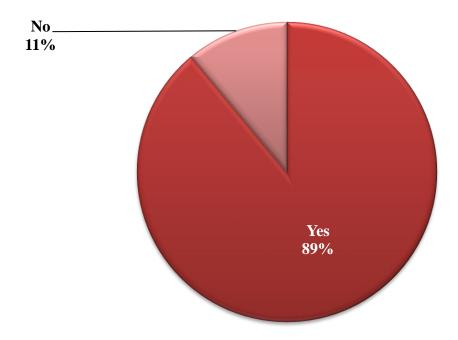
- 2. Administrative facilities of the college:
 - a. Excellent
 - b. Very Good
 - c. Good
 - d. Average
 - e. Poor

Response: 92% teachers chose the option (a) which was 'Excellent' and 8% teachers chose the option (b) which was 'Very Good'.



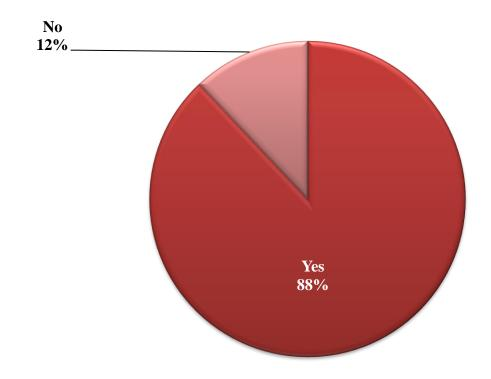
- 3. Are the resources available in the college sufficient?
 - a. Yes
 - b. No

Response: 89% teachers chose the option (a) which was 'Yes' and 11% teachers chose the option (b) which was 'No'.



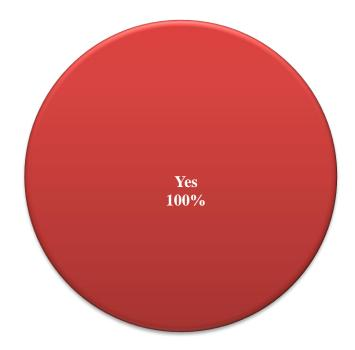
- 4. Are you satisfied with the library facilities available in the college?
 - a. Yes
 - b. No

Response: 88% teachers chose the option (a) which was 'Yes' and 12% teachers chose the option (b) which was 'No'.



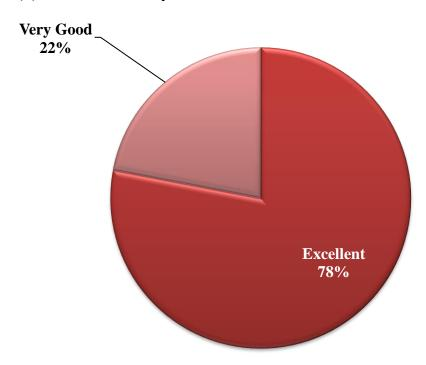
- 5. Is the environment of the institution eco-friendly?
 - a. Yes
 - b. No

Response: 100% teachers chose the option (a) which was 'Yes'.



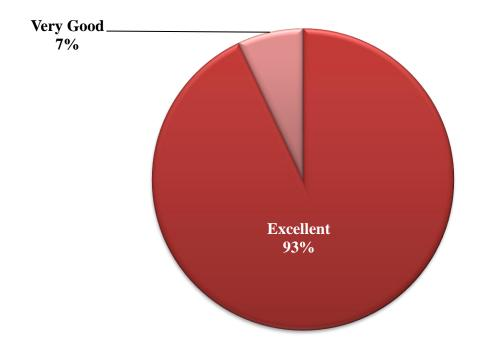
- 6. Level of Infrastructural facilities available in the college:
 - a. Excellent
 - b. Very Good
 - c. Good
 - d. Average
 - e. Poor

Response: 78% teachers chose the option (a) which was 'Excellent' and 22% teachers chose the option (b) which was 'Very Good'.



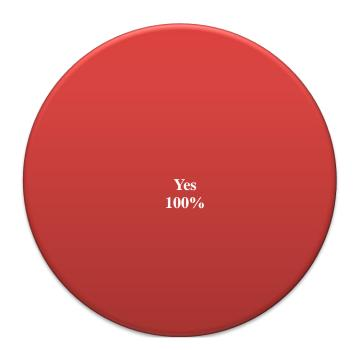
- 7. Sports facilities available in the college:
 - a. Excellent
 - b. Very Good
 - c. Good
 - d. Average
 - e. Poor

Response: 93% teachers chose the option (a) which was 'Excellent' and 7% teachers chose the option (b) which was 'Very Good'.



- 8. Do you think there should be hostel facilities for the students?
 - a. Yes
 - b. No

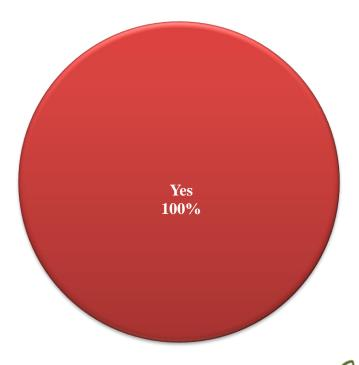
Response: 100% teachers chose the option (a) which was 'Yes'.



9. Do you want to contribute in institutional developmental activities? 10.Yes

11.No

Response: 100% teachers chose the option (a) which was 'Yes'.



Mahila Mahavidyalaya Mandia (M.P.) Govt. J.M.C. Mahila

Mahavidyalaya. Mandla, M.P.





Govt. Jagannath Munnalal Choudhary Mahila Mahavidyalaya, Mandla, Madhya Pradesh

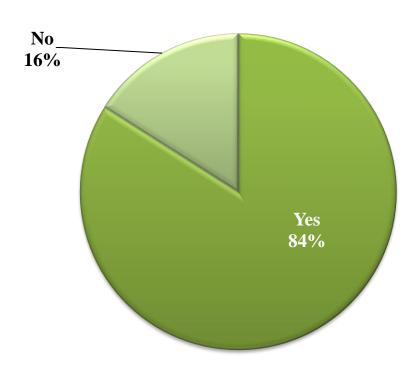
Alumni's Feedback Report 2020-2021

Q1: Have you been satisfied with the facilities provided by the college? Options:

a. Yes

b. No

Response: 84% alumni members chose the option (a) which was 'Yes' and 16% alumni members chose the option (b) which was 'No'.

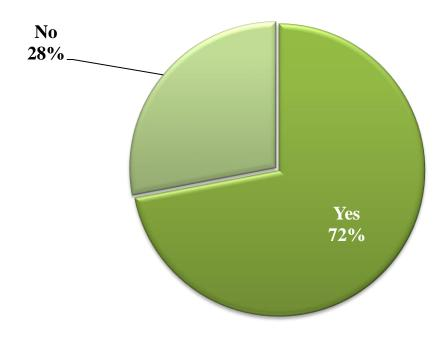


Q2: Do you consider the development in the facilities of the institution with time? Options:

a. Yes

b. No

Response: 72% alumni members chose the option (a) which was 'Yes' and 38% alumni members chose the option (b) which was 'No'.



Q3: Are you satisfied with the behavior of teachers and teaching aids? Options:

a. Yes

b. No

Response: 100% alumni members chose the first option as 'Yes'.



Q4: Is the college education applicable in your social life? Options:

a. Yes

b. No

Response: 96% alumni members chose the first option as 'Yes' and 4% alumni members chose the second option as 'No'.



Q5: Do you want PG programmes to be started in the college? Options:

a. Yes

b. No

Response: 100% alumni members chose the first option as 'Yes'.



Q6: Do you want the progressive development in the sports & gymnasium facilities of the college?

Options:

a. Yes

b. No

Response: 98% alumni members chose the first option as 'Yes' and 2% alumni members chose the second option as 'No'.

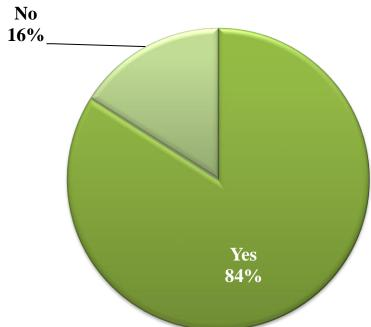


Q7: Should there be hostel facility for the students? Options:

a. Yes

b. No

Response: 84% alumni members chose the first option as 'Yes' and 16% alumni members chose the second option as 'No'.



Q8: Do you want to contribute in institution's developmental activities? Options:

a. Yes

b. No

Response: 100% alumni members chose the first option as 'Yes'.



Coordinator IQAC

Govt. J.M.C. Mahila Mahavidyalaya, Mandla, M.P.

Cort J.M.C. Mahila Mahavidyalaya Mandla, M.P.



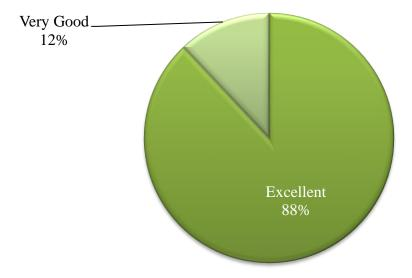


REPORT ON EMPLOYER'S FEEDBACK SURVEY

2020-2021

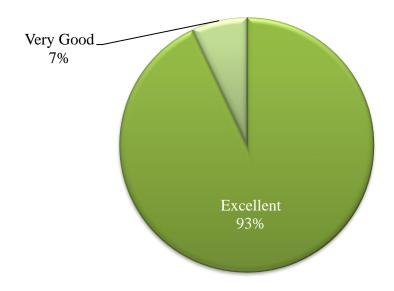
- 1. How do you find the level of communication skills among our ex-students?
 - a. Excellent
 - b. Very Good
 - c. Good
 - d. Average
 - e. Poor

Response: 88% employers chose the option (a) which was 'Excellent' and 12% employers chose the option (b) which was 'Very Good'.



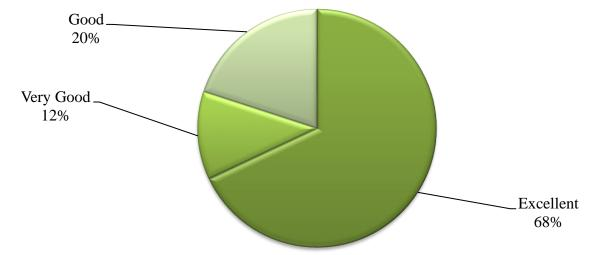
- 2. How is their participation in working as a part of your team?
 - a. Excellent
 - b. Very Good
 - c. Good
 - d. Average
 - e. Poor

Response: 93% employers chose the option (a) which was 'Excellent' and 7% employers chose the option (b) which was 'Very Good'.



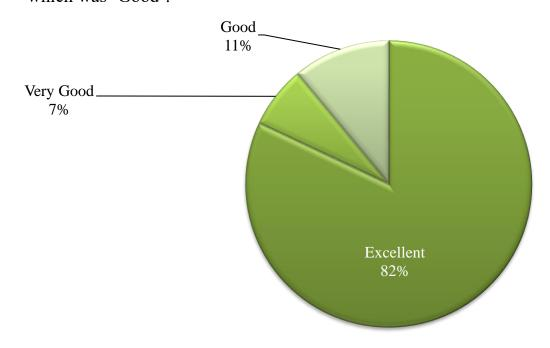
- 3. How do they respond to workplace challenges?
 - a. Excellent
 - b. Very Good
 - c. Good
 - d. Average
 - e. Poor

Response: 68% employers chose the option (a) which was 'Excellent', 12% employers chose the option (b) which was 'Very Good' and 20% employers chose the option (c) which was 'Good'.



- 4. The level of their self-motivation:
 - a. Excellent
 - b. Very Good
 - c. Good
 - d. Average
 - e. Poor

Response: 82% employers chose the option (a) which was 'Excellent', 7% employers chose the option (b) which was 'Very Good' and 11% employers chose the option (c) which was 'Good'.



- 5. The way in which they take their responsibilities:
 - a. Excellent
 - b. Very Good
 - c. Good
 - d. Average
 - e. Poor

Response: 100% employers chose the option (a) which was 'Excellent'.



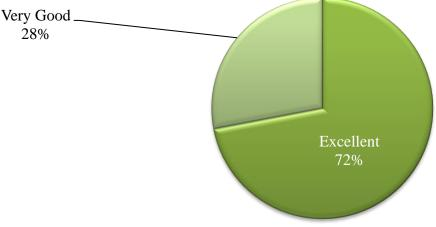
- 6. Their role in contributing in achieving the goal of the organisation:
 - a. Excellent
 - b. Very Good
 - c. Good
 - d. Average
 - e. Poor

Response: 100% employers chose the option (a) which was 'Excellent'.



- 7. Level of innovativeness and creativity:
 - a. Excellent
 - b. Very Good
 - c. Good
 - d. Average
 - e. Poor

Response: 72% employers chose the option (a) which was 'Excellent' and 28% employers chose the option (b) which was 'Very Good'.



- 8. Obligation to work beyond schedule, if required:
 - a. Excellent
 - b. Very Good
 - c. Good
 - d. Average
 - e. Poor

Response: 100% employers chose the option (a) which was 'Excellent'.



Govt. Ja Principal Choudhay Mahila Mahavidyalaya, Mahavidyalaya, Mandla, M.P.