### Govt. J.M.C. Mahila Maghavidyalaya, Mandla, Madhya Pradesh







**AISHE Code: C-33429** 

National Assessment and Accreditation Council- Cycle: III

Stakeholders' Feedback Analysis Reports

2021-2022

Index		
Sr. No.	Title of the Document	Page No.
1	Students' Feedback Analysis Reports_2021- 2022	1-6
2	Parents' Feedback Analysis Reports_2021-2022	7-11
3	Teachers' Feedback Analysis Reports_2021- 2022	12-17
4	Alumni's Feedback Analysis Reports_2021- 2022	18-22
5	Employers' Feedback Analysis Reports_2021- 2022	23-27

Govt. Jagan **Principal** houdhan Govt. Jagannath Munnalal Choudhary Mahila Mahavidyalaya Mandla (MP) Choudhary Mahila Mahavidyalaya, Mandla, M.P.





#### Office-Principal

#### Govt. J.M.C. Mahila Mahavidyalaya, Mandla, Madhya Pradesh

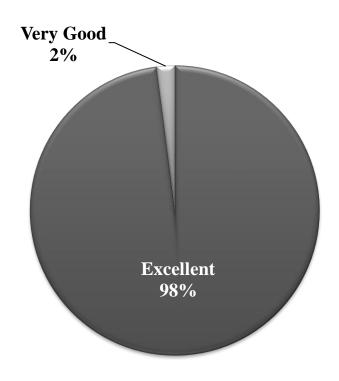
## Students' Satisfaction Survey Report 2021-2022

Q1: The way in which teachers teach in the classroom:

#### **Options:**

- a. Excellent
- b. Very Good
- c. Good
- d. Average
- e. Below Average

**Response:** 98% students chose the first option as 'Excellent' and 2% students chose the second option as 'Very Good'.



#### Q2: Are the extra-curricular activities organised in the college along with teaching-learning process?

#### **Options:**

a. Yes

b. No

Response: 100% students chose the first option as 'Yes'.



Q3: How do you rate the procedures and policies of your college? Options:

- a. Excellent
- b. Very Good
- c. Good
- d. Average
- e. Below Average

**Response:** 96% students chose the first option as 'Excellent' 2% students chose the second option as 'Very Good' and 2% students chose the third option as 'Good'.



#### Q4: How do you rate the behaviour of office staff of your college? Options:

- a. Excellent
- b. Very Good
- c. Good
- d. Average
- e. Below Average

**Response:** 96% students chose the first option as 'Excellent' and 4% students chose the second option as 'Very Good'.



#### Q5: Is reading room available in your college? Options:

- a. Yes
- b. No

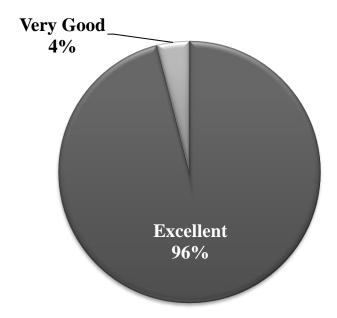
**Response:** 100% students chose the first option as 'Yes'.



#### Q6: How do you rate the behaviour of the teachers with the students? Options:

- a. Excellent
- b. Very Good
- c. Good
- d. Average
- e. Below Average

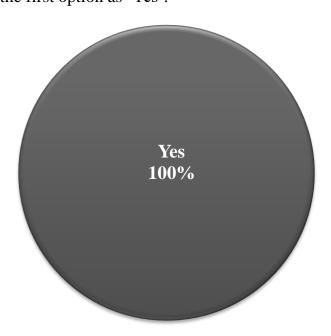
**Response:** 96% students chose the first option as 'Excellent' and 4% students chose the second option as 'Very Good'.



#### Q7: Are the sports activities organised in the college? Options:

- a. Yes
- b. No

**Response:** 100% students chose the first option as 'Yes'.



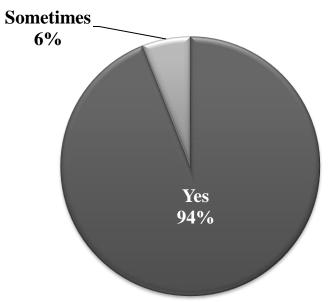
#### Q8: Are the grievances of the students redressed within the time limit? Options:

a. Yes

b. Sometimes

c. No

**Response:** 94% students chose the first option as 'Yes' and 6% students chose the second option as 'Sometimes'.



Q9: Is fresh potable water available in your college? Options:

a. Yes

b. No

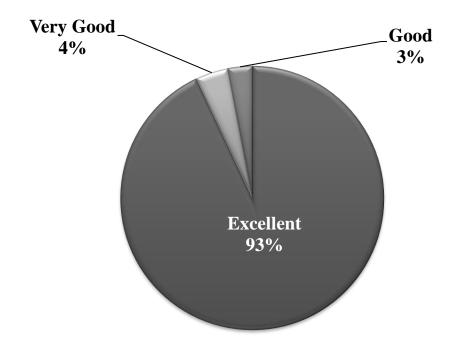
Response: 100% students chose the first option as 'Yes'.



#### Q10: How do you rate the overall facilities provided by the institution? Options:

- a. Excellent
- b. Very Good
- c. Good
- d. Average
- e. Below Average

**Response:** 93% students chose the first option as 'Excellent', 4% students chose the second option as 'Very Good' and 3% students chose the third option as 'Good'.



Coordinator IQAC

Gout. Jagar Parincipal Choudhary

Govt. J.M.C. Mahila Mahavidyalaya,

Mandla, M.P.

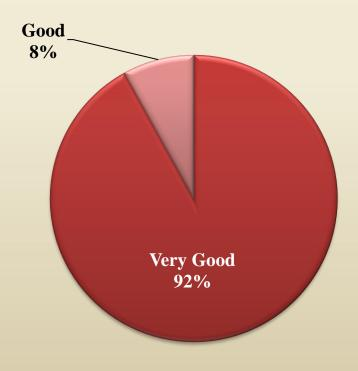


### Parent's Feedback Report 2021-2022

Q1: Level to which you are satisfied with the facilities provided in the institution? Options:

- a. Excellent
- b. Very Good
- c. Good
- d. Average
- e. Poor

**Response:** 92% parents chose the option (b) which was 'Very Good' and 8% parents chose the option (c) which was 'Good'.

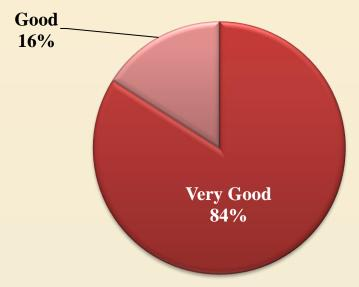


#### **Q2:** Academic progress of your child:

#### **Options:**

- a. Excellent
- b. Very Good
- c. Good
- d. Average
- e. Poor

**Response:** 84% parents chose the option (b) which was 'Very Good' and 16% parents chose the option (c) which was 'Good'.



#### Q3: Do you communicate with your child about their study and attendance in the college? Options:

- a. Yes
- b. No

**Response:** 100% parents chose the first option as 'Yes'.

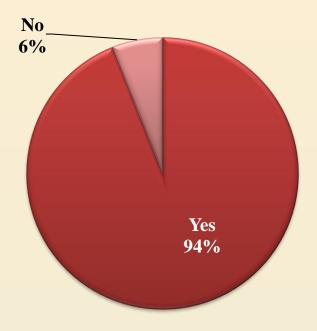


#### Q4: Are you satisfied with the academic facilities and behavior of the teachers of the college? Options:

a. Yes

b. No

**Response:** 94% parents chose the first option as 'Yes' and 6% parents chose the second option as 'No'.



#### Q5: Has your child participated in the Extension/Outreached activities of the institution? Options:

a. Yes

b. No

Response: 100% parents chose the first option as 'Yes'.

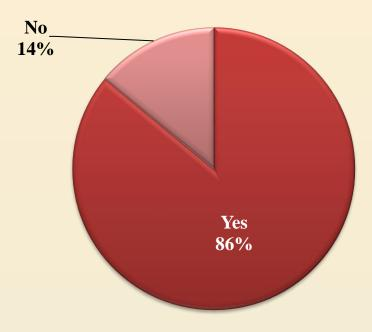


#### Q6: Is your child satisfied with Sports/Cultural/Literary activities of the college? Options:

a. Yes

b. No

**Response:** 86% parents chose the first option as 'Yes' and 14% parents chose the second option as 'No'.

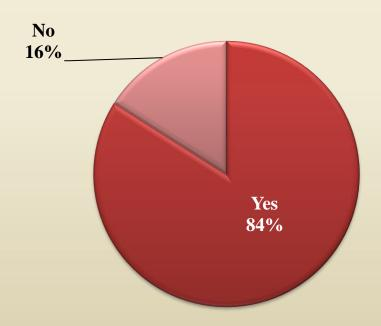


Q7: Are you satisfied with the facilities provided by the college library? Options:

a. Yes

b. No

**Response:** 84% parents chose the first option as 'Yes' and 16% parents chose the second option as 'No'.



Q8: Do you want infrastructural development of the institution? Options:

a. Yes

b. No

Response: 100% parents chose the first option as 'Yes'.

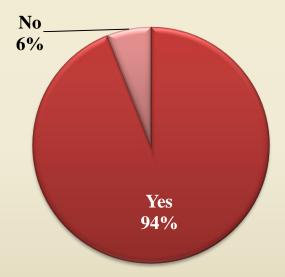


Q9: Have you ever been present in the Teacher-Parents Meet in the college? Options:

a. Yes

b. No

**Response:** 94% parents chose the first option as 'Yes' and 6% parents chose the second option as 'No'.



Coordinator IQAC Govt. Jagannath Mennalal Choudhary
Govt. Jagannath Mennalal Choudhary
Govt. Jagannath Mennalal Choudhary

Mahavidyalaya, Mandla, M.P.

# Govt. J.M.C. Mahila Mahavidyalaya Mandla, M.P.





## REPORT ON TEACHER'S FEEDBACK SURVEY

2021-2022

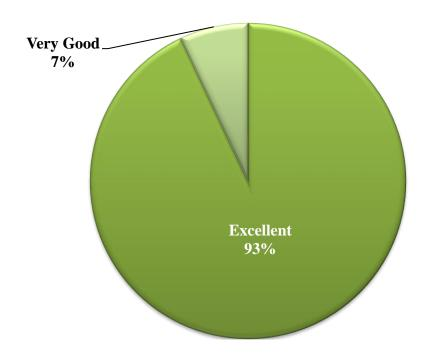
- 1. Are you satisfied with the college management?
  - a. Yes
  - b. No

Response: 100% teachers chose the option (a) which was 'Yes'.



- 2. Administrative facilities of the college:
  - a. Excellent
  - b. Very Good
  - c. Good
  - d. Average
  - e. Poor

**Response:** 93% teachers chose the option (a) which was 'Excellent' and 7% teachers chose the option (b) which was 'Very Good'.



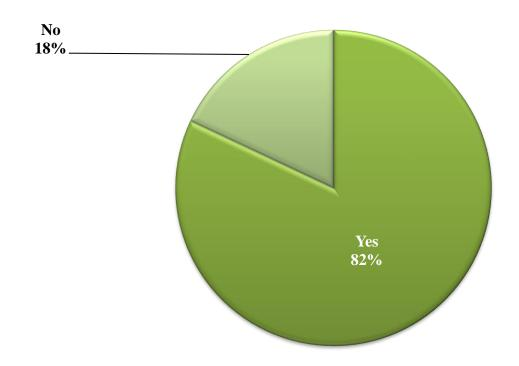
- 3. Are the resources available in the college sufficient?
  - a. Yes
  - b. No

**Response:** 98% teachers chose the option (a) which was 'Yes' and 2% teachers chose the option (b) which was 'No'.



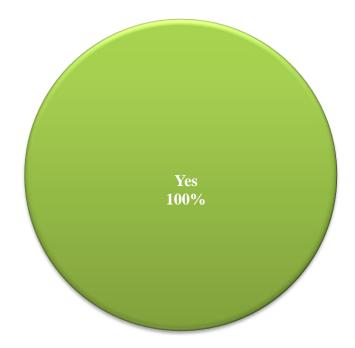
- 4. Are you satisfied with the library facilities available in the college?
  - a. Yes
  - b. No

**Response:** 82% teachers chose the option (a) which was 'Yes' and 18% teachers chose the option (b) which was 'No'.



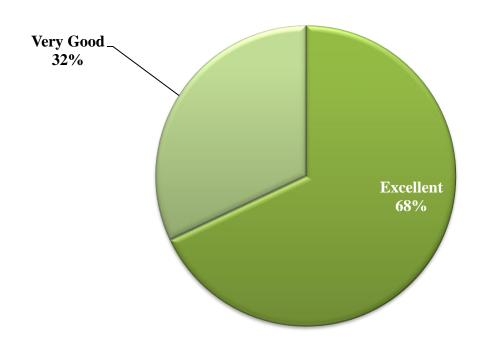
- 5. Is the environment of the institution eco-friendly?
  - a. Yes
  - b. No

Response: 100% teachers chose the option (a) which was 'Yes'.



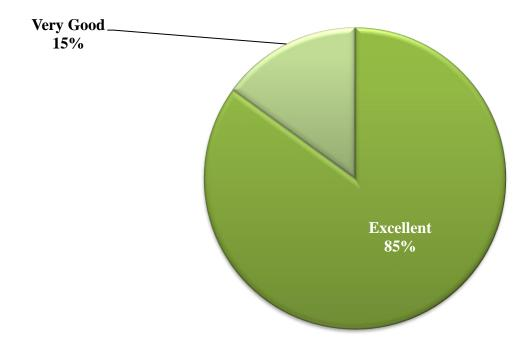
- 6. Level of Infrastructural facilities available in the college:
  - a. Excellent
  - b. Very Good
  - c. Good
  - d. Average
  - e. Poor

**Response:** 68% teachers chose the option (a) which was 'Excellent' and 32% teachers chose the option (b) which was 'Very Good'.



- 7. Sports facilities available in the college:
  - a. Excellent
  - b. Very Good
  - c. Good
  - d. Average
  - e. Poor

**Response:** 85% teachers chose the option (a) which was 'Excellent' and 15% teachers chose the option (b) which was 'Very Good'.



- 8. Do you think there should be hostel facilities for the students?
  - a. Yes
  - b. No

**Response:** 100% teachers chose the option (a) which was 'Yes'.



9. Do you want to contribute in institutional developmental activities? 10.Yes

11.No

Response: 100% teachers chose the option (a) which was 'Yes'.



Gout Togermoth Munnalal Choudhary Mahilla Marian Change (M.P.)

Govt. J.M.C. Mahila Mahavidyalaya. Mandla, M.P.





#### Govt. Jagannath Munnalal Choudhary Mahila Mahavidyalaya, Mandla, Madhya Pradesh

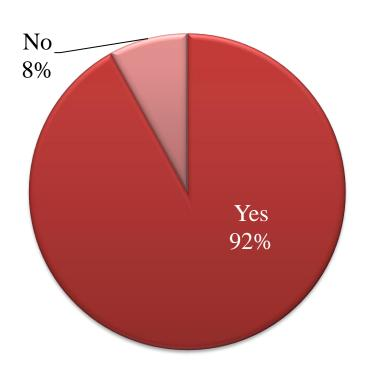
## Alumni's Feedback Report 2021-2021

Q1: Have you been satisfied with the facilities provided by the college? Options:

a. Yes

b. No

**Response:** 92% alumni members chose the option (a) which was 'Yes' and 8% alumni members chose the option (b) which was 'No'.



#### Q2: Do you consider the development in the facilities of the institution with time? Options:

a. Yes

b. No

Response: 100% alumni members chose the option (a) which was 'Yes'.

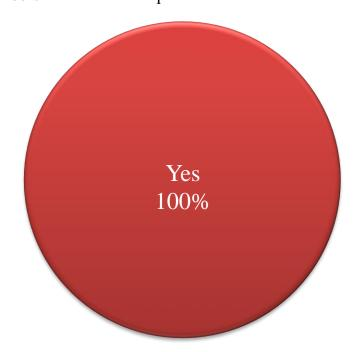


Q3: Are you satisfied with the behavior of teachers and teaching aids? Options:

a. Yes

b. No

Response: 100% alumni members chose the first option as 'Yes'.

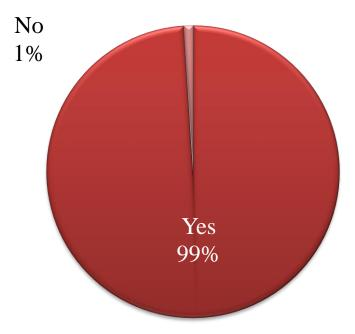


#### Q4: Is the college education applicable in your social life? Options:

a. Yes

b. No

**Response:** 99% alumni members chose the first option as 'Yes' and 1% alumni members chose the second option as 'No'.




#### Q5: Do you want PG programmes to be started in the college? Options:

a. Yes

b. No

Response: 100% alumni members chose the first option as 'Yes'.



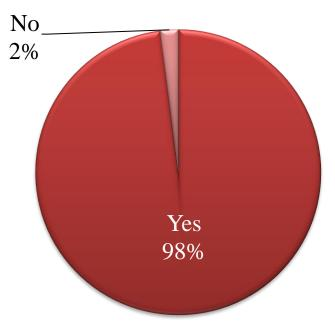
#### Q6: Do you want the progressive development in the sports & gymnasium facilities of the college?

#### **Options:**

a. Yes

b. No

**Response:** 98% alumni members chose the first option as 'Yes' and 2% alumni members chose the second option as 'No'.



Q7: Should there be hostel facility for the students? Options:

a. Yes

b. No

Response: 100% alumni members chose the first option as 'Yes'.



Q8: Do you want to contribute in institution's developmental activities? Options:

a. Yes

b. No

Response: 100% alumni members chose the first option as 'Yes'.



Coordinator IQAC

Govt. J.M.C. Mahila
Mahavidyalaya,

Mandla, M.P.

# God Jahra Mahawayalaya Mandla, M.P.



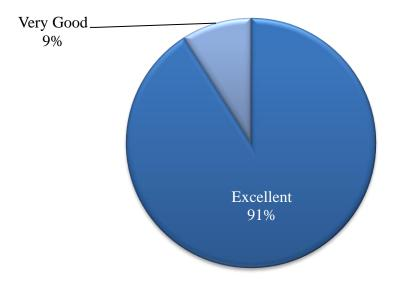


## REPORT ON EMPLOYER'S FEEDBACK SURVEY

2021-2022

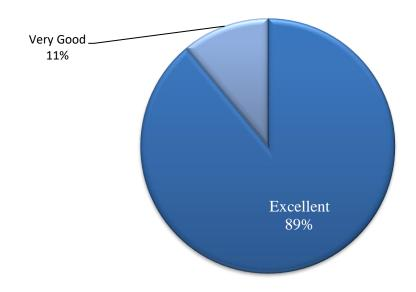
- 1. How do you find the level of communication skills among our ex-students?
  - a. Excellent
  - b. Very Good
  - c. Good
  - d. Average
  - e. Poor

**Response:** 91% employers chose the option (a) which was 'Excellent' and 9% employers chose the option (b) which was 'Very Good'.



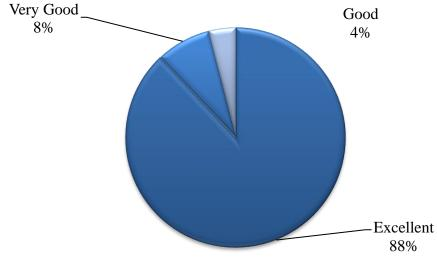
- 2. How is their participation in working as a part of your team?
  - a. Excellent
  - b. Very Good
  - c. Good
  - d. Average
  - e. Poor

**Response:** 89% employers chose the option (a) which was 'Excellent' and 11% employers chose the option (b) which was 'Very Good'.



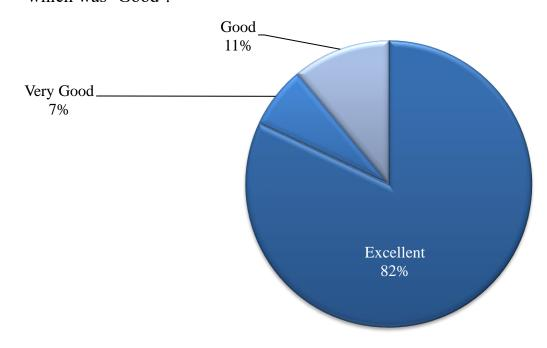
- 3. How do they respond to workplace challenges?
  - a. Excellent
  - b. Very Good
  - c. Good
  - d. Average
  - e. Poor

**Response:** 88% employers chose the option (a) which was 'Excellent', 8% employers chose the option (b) which was 'Very Good' and 4% employers chose the option (c) which was 'Good'.



- 4. The level of their self-motivation:
  - a. Excellent
  - b. Very Good
  - c. Good
  - d. Average
  - e. Poor

**Response:** 82% employers chose the option (a) which was 'Excellent', 7% employers chose the option (b) which was 'Very Good' and 11% employers chose the option (c) which was 'Good'.



- 5. The way in which they take their responsibilities:
  - a. Excellent
  - b. Very Good
  - c. Good
  - d. Average
  - e. Poor

Response: 100% employers chose the option (a) which was 'Excellent'.



- 6. Their role in contributing in achieving the goal of the organisation:
  - a. Excellent
  - b. Very Good
  - c. Good
  - d. Average
  - e. Poor

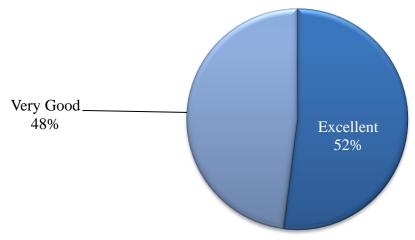
Response: 100% employers chose the option (a) which was 'Excellent'.



#### 7. Level of innovativeness and creativity:

- a. Excellent
- b. Very Good
- c. Good
- d. Average
- e. Poor

**Response:** 52% employers chose the option (a) which was 'Excellent' and 48% employers chose the option (b) which was 'Very Good'.



- 8. Obligation to work beyond schedule, if required:
  - a. Excellent
  - b. Very Good
  - c. Good
  - d. Average
  - e. Poor

Response: 100% employers chose the option (a) which was 'Excellent'.



Govt. Joseph Choudhary Govt. Jagannath Mühmalal Choudhary Mahila Choudhary Mahavidyalaya, Mandla, M.P.